โครงการยกผลสัมฤทธิ์คุณภาพการศึกษาขั้นพื้นฐาน (O-NET)



วิชาภาษาอังกฤษ ขั้นประถมศึกษาปีที่ 6

ภาษาอังกฤษ พิชิต 100







ตัวชี้วัดที่ 2.1 ป.6/1 พูด/เขียน โต้ตอบสื่อสารระหว่างบุคคล ตัวชี้วัดที่ 2.1 ป.6/2 ใช้คำสั่ง คำขอร้อง คำขออนุญาตและให้คำแนะนำ

โดย

นางฐิติชญา จินโจ องสาวสุธรรม ครีวิเศษ ครู/ซ้ำนาญการพิเศษ

โรงเรียนบ้านหัวนาคำ

องสาวสุธรรม ครีวิเศษ ครู/ช้ำนาญการพิเศษ

โรงเรียนบ้านยางบ่อย

สำนักงานเขตพื้นที่การศึกษาประถมศึกษาสุรินทร์ เขต ๒



สาระที่ 1 ภาษาเพื่อการสื่อสาร

มาตรฐาน ต 1.2 มีทักษะการสื่อสารทางภาษาในการแลกเปลี่ยนข้อมูลข่าวสาร แสดงความรู้สึก และความคิดเห็นอย่างมีประสิทธิภาพ

> โดย นางฐิติชญา จินโจ ครูโรงเรียนบ้านหัวนาคำ นางสาวสุธรรม ตรีวิเศษ ครูโรงเรียนบ้านยางบ่อี

แบบทดสอบก่อนเรียน (Pre test)

ตัวชี้วัด 1.2 ป.6/1 พูด/เขียนโต้ตอบในการสื่อสารระหว่างบุคคล ตัวชี้วัด 1.2 ป.6/2 ใช้คำสั่ง คำขอร้อง คำขออนุญาต และให้คำแนะนำ



คำชี้แจง ให้นักเรียนเลือกคำตอบที่ถูกต้องที่สุดเพียงคำตอบเดียว

1. Somsak is introducing Champei, a Cambodian friend to Naree.

Somsok : Naree, , Champei

Ben: Hi, Naree. It's nice to meet you, too.

- 1. this is my friend
- 2. here is my friend

3. do you know her

- 4. May I introduce myself
- 2. Your friend hurried to see you, but unluckily, he fell and hurt his knee. What should you say to your friend?
 - 1. How are you?

2. Are you okay?

3. What are you doing?

4. Do you want to see me?

3. Maya is an exchange student. Your teacher introduces her to the class. What should you say to Maya?



1. speak louder.

3. stop talking.

say to Maya?		
	1. Never mind.	
	2. You are new.	
	3. Nice to meet you.	
10	4. You're welcome.	
4. Rose : You look very happy.		
Ben : I am. I got an A in English.		
Rose :		
1. Cheers!	2. That's okay!	
3. Thank you!	4. Congratulations!	
5. Situation: Tammy has a headache. So she go	es to see the pharmacist.	
Pharmarcist: You can take a dose of paracetamol every 4-6 hours		
if needed. And please take a rest as much as possible.		
Tammy : Thanks for your suggestion.		
Pharmacist: Get well so	oon.	
1. See you tomorrow	2. My pleasure	
3. Nice to meet you	4. Good luck	
6. Jenny : Excuse me. I want to move this shelf		
Oven : Sure, no problem.		
1. Can I help you?	2. Can you give me more?	
3. Could you do me a favor?	4. Where did you buy this shelf?	
7. You need to go to the toilet what should you s	say to your teacher?	
1. May I come in, please?	2. May I go to toilet, please?	
3. Can I have a toilet, please?	4. Can I sit here, please?	
8. The teacher said "Please pay attention", you sh	nould not	

2. be quiet.

4. Listen carefully

9. Pim: I have a problem with my teeth	1.
Pam :	_
Alice: Yes, I think so.	
1. You should pull it out.	2. You should call the police.
3. You should see the dentist.	4. You should tell your friends.
10. In the classroom.	
Teacher : It is raining and the wind i	s blowing hard. Can you close the window, please?
Sue :	
1. No, thank you.	2. No, never.
3. Sorry I'm busy.	4. Certainly.



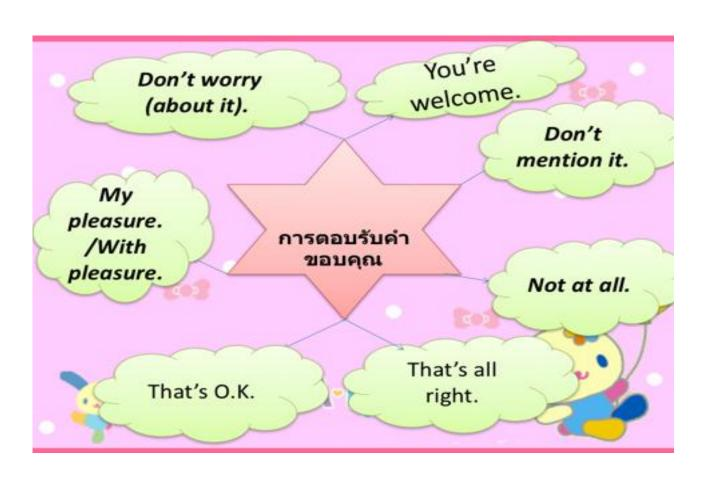




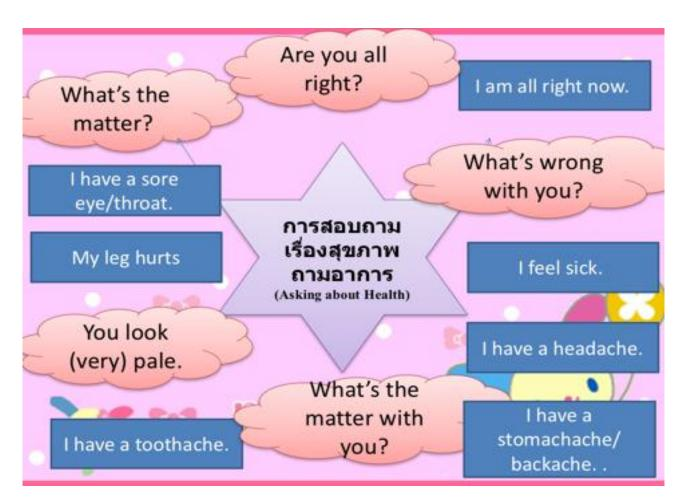














Apologizing

(การขอโทษ)

การกล่าวคำขอโทษ	การตอบรับ
Sorry. (ขอโทษ	That's all right (ไม่เป็นไร)
I'm sorry.	Don't worry about it (ไม่เป็นอย่ากังวลเลย)
I'm really sorry.	Never mind (ไม่เป็นไร)
I'm so sorry.	No problem (ไม่มีปัญหา)
Pardon me. (ขออภัย)	
I beg your pardon. (ขออภัย)	



Shopkeeper: Pardon me . I can't hear you .

ขอโทษค่ะ ฉันไม่ได้ยินที่คุณพูด

Tom: That's O.K. I said "How much is this ball?"

ไม่เป็นไรครับ ผมพูดว่า ลูกบอลนี้ราคาเท่าไหร่

Shopkeeper: Twenty baht.

ยี่สิบบาทค่ะ



Jane: I'm really sorry, Ploy. I broke your ruler.

ฉันขอโทษจริงๆพลอย ฉันทำไม้บรรทัดของเธอหัก

Ploy: Don't mention it. It's just the old one.

ไม่เป็นไรหรอก มันเป็นแค่ไม้บรรทัดอันเก่า



การแนะนำบุคคลอื่นแบบเป็นทางการ	การตอบรับ
I'd like to introduce you to Mr. Dacha.	How do you do?
Let me introduce you to Miss Sopa	Nice to meet you.
I'd like you to meet Miss Suporn.	Pleased to meet you. (ยินดีที่ได้รู้จัก)



Somporn: Let me introduce you to Mr. Bunthum Deemark, my General Manager, This is Miss Suda Thongthai.

Bunthum: How do you do? Pleased to meet you.

Suda: How do you do? Pleased to meet you, too.



การแนะนำบุคคลอื่นอย่างไม่เป็นทางการ (Informal Introduction) จะใช้เพื่อแนะนำเพื่อนสนิท หรือ เพื่อนที่คุ้นเคยให้รู้จักกัน

Pen: Hi, Peter. This is Laura, she's my cousin.

Laura, this is Peter, my classmate.

Peter: Hi, Laura. Pleased to meet you.

Laura: Hi, Peter. Pleased to meet you, too.



ตัวอย่างข้อสอบ





1. A : I won the English speech contest.	
B :	
1. What prize do you get?	2. Can you show me the prize?
3. Congratulations on your success.	4. Don't worry. You should try it agai
2. A : You look tired. Are you okay?	
B: I have a fever.	
1. No, I'm fine.	2. Yes, I'm fine.
3. Yes, I feel happy.	4. No, I don't feel well.
3. Tom wants to go to the bank.	
Tom : Excuse me.	
A man : Walk down this street. It's or	n the right corner.
1. When is the bank open?	2. Which bank do you like?
3. How can I get to the bank?	4. Why do you work at the bank?
4. Joe : What subject. Do you like most?	
Jim : English. It's fun	
Joe : A lot of foreigners. Vi	isit our province. And I like talking to them.
1. Me too.	2. Not. for me
3. Me, neither	4. Neither do I
5. Ping : Do you like that movie?	
Kim: It's amazing	
1. Yes, I do.	2. Yes, I am.
3. No, I don't.	4. No, I'm not.

6. At the party

Frank: Joey, do you know that song? What's the name?

Joey : ______. what did you say?

Frank: The name of the song! What is it?

1. Sorry 2. Certainly

3. Not at all 4. My pleasure

7. You throw the ball to your friend, but it accidentally hits her face. What should you say to her?



- 1. It's too bad.
- 2. I'm sorry.
- 3. No problem.
- 4. Don't worry.
- 8. You are waiting for a bus. You want to know when the bus comes. What should you ask?



- 1. What bus goes downtown?
- 2. Is that the time? I must go.
- 3. I'm sorry. Do you have time?
- 4. Excuse me. What time is the next bus?

9. Amy	:	Let me introduce myself.
		I'm Amv.

Prim: Hi Amy. I'm Prim.

Amy:

- 1. I'm alright.
- 3. I have to go bye.

- 2. Fine, thank you.
- 4. Nice to meet you.
- 10. Tom: I'm sorry. I have to leave now, _____

Peter: See you soon.

1. bye

2. fine, thanks

3. good evening

4. long time no see

11. Situation: Talking on the phone	
The girl: Hello, Bella's speaking.	
Ben: Errr, may I talk to Peter, plea	ase?
The girl: Peter? I don't know him.	
Ben:	
1. Don't worry, I do	2. Ok, I will talk to him
3. Thank you very much	4. I'm sorry, I have a wrong number
12. Bob : It's time to go now. See you late	er.
Billy :	
1. Goodbye	2. Thank you
3. Not at all	4. You're welcome
13. James: Pim, this is Kathy.	
Kathy : Glad to meet you.	
Pim :	
1. I'm fine	2. OK. thanks
3. Very fantastic	4. Glad to meet you, too.
14. Situation: Tammy has a headache. S	So she goes to see the pharmacist.
Pharmarcist: You can take a dos	e of paracetamol every 4-6 hours
if needed. And ple	ase take a rest as much as possible.
Tammy: Thanks for your suggest	ion.
Pharmacist:G	iet well soon.
1. See you tomorrow	2. My pleasure
3. Nice to meet you	4. Good luck
15. Peter : Excuse me, you are taking my	seat.
Betty:lt's my m	iistake.
1. Just kidding	2. That's alright
3. I'm so sorry	4. Never mind
16. Situation: On Father's day.	
Mr.Somchai : Thank you for your	present. You are my lovely son.
Nick:	
1. Sure	2. Don't worry

3. See you again	4. You're welcome
17. Nick : Thank you for your help.	
Mary :	
1. With pleasure	2. Of course
3. Good job!	4. Well done
18. Tom: I'm sorry. I must go now.	<u>_</u> ·
Tum: Bye.	
1. Okay	2. See you
3. Good night	4. It's all right
19. Situation: Mark is introducing Ben to Justin	
Mark: Justin, this is my friend, Mr. Ben.	
Ben, this is my boss, Justin.	
Ben: How do you do?	
Justin :	
1. Oh, really	2. Never mind
3. How do you do?	4. I am fine, thank you
20. In the hospital.	
Doctor :?	
Bee : I have a fever.	
1. What's today	2. What are you
3. What do you do	4. What's wrong with you?
21. Situation: Ann meets Billy at school on Monda	y morning.
Ann : How are you this morning?	
Billy:, thanks.	
1. Good morning	2. Fine
3. Goodbye	4. Hello

22. Situation : In the classroom.	
A: Who is absent today?	
B :	
Who is absent today?	
1. Somsak	2. A student
3. A teacher	4. Me
23. A: How many people are there in your	r family?
B :	
1. There are two boys.	2. There are two girls.
3. There are three people.	4. There are two younger sisters.
24. Situation: On Christmas day.	
A:: What do you have for your parer	nts?
В:	
1. I made a card	2. I bought a pumpkin
3. I got a red rose	4. I went to the temple
25. Situation Yajai and Ampan are surfing th	ne internet
Yajai : What websites are you visitir	ng?
Ampan : Google	
Yajai :?	
Ampan: I'm looking for dogs traini	ng.
1. When are you looking for it	2. What are you looking for
3. How are you looking for it	4. Who are you looking for
26. A: Where is my school bag?	
B :	
1. I have one school bag.	2. It's on your school bag.
3. It isn't my school bag.	4. It's on my desk.
27. Situation Jane meets Don.	
Jane: How are you, Don?	
Don: Fine. Thanks	
Jane: Very well, thank you.	
1. What do you do?	2. What are you doing?
3. How about you?	4. How do you do?

n Monday morning.
2. Fine
4. Good morning
steps on your foot, what should you say with
2. That's all right.
4. You're welcome.
2. I'm fine .Thank you.
4. Are you a carpenter ?
2. That's all right.
4. Never mind.
tebook.
2. Of course.
4. Have a good time.
nd?
oout Paul?

34. At the dining table			
Mr. Suthee : Could you pass me	Mr. Suthee : Could you pass me a glass of water, please?		
Son :			
Mr. Suthee: Thanks.			
1. Never mind.	2. That's right.		
3. Here you are.	4. Of course not.		
35. On New Year's Day			
Father: Thank you for your presen	nt. You are my lovely daughter.		
Bella:			
1. Great!	2. No more.		
3. See you later.	4. With my pleasure.		
36. Situation Ploy and Sam are talking ab	out a present for their mother.		
Ploy: What should we buy for ou	r mother?		
Sam: What about a purse?			
Ploy:			
1. Here it is.	2. How nice it is!		
3. There are two.	4. That's a good idea.		
37. Situation Mother heard a terrible noi	se in the kitchen last night.		
Mother: What happened, Nancy	1?		
Nancy: I dropped a plate.			
Mother: That's all right, but nex	at time you must be more careful.		
1. I'm sorry.	2. You're kind.		
3. Thanks a lot.	4. That's not bad.		
38. Simon: I'll go hiking next week.			
Anne :			
1. Good job.	2. Have fun.		

39. At the cinema

Ticket collector: Your ticket, pl	lease?
Elisa: Ah!	
Ticket collector: Thank you.	
1. Here it is.	2. That's all right.
3. You're welcome.	4. I'm from Bangkok.
40. Situation at home.	
A: Let's go to the movie.	
B: I'll go with	you.
1. It's boring for me	2. It's a good idea
3. I'm busy now	4. I'm ill today
41. From the picture, what should the bo	y say?
	2. Thank you.3. Excuse me.4. Never mind.
42. Teacher:	
Susan: Here you are.	
1. Please work in pairs.	2. Please work in groups.
3. Please turn of the light.	4. Please hand in that book to me
43. Situation John wants to buy the movie	e ticket.
John: Do you still have the mov	ie ticket?
Ticket seller: Just a minute	·
John: Oh, thanks. I will take it.	
1. I'm sorry. We don't have it	2. It's not available
3. Here's the last one	4. It won't be long

44. Peter : Excuse me, you are taking my seat.				
Betty: It's my mistake.				
1. Just kidding.	2. That's alright.			
3. I'm so sorry.	4. Never mind.			
45. Daniel : Tom, there is a ra	ainbow in the sky.			
Tom : Wow!	I love its color.			
1. It's terrible	2. It's fantastic			
3. It's too bad	4. It's awful			
46. Teacher : You look upset	. What's the matter?			
Student: I forgot my hon	nework.			
Teacher:	You can hand in your homework later.			
1. Excellent .	2. Good job.			
3. Don't worry.	4. What's wrong?			
47. Situation At home				
John: Let's have a pi	John: Let's have a picnic this weekend!			
Sarah :	! Where shall we go?			
John: At the riverside.				
1. It's a good idea	2. It's quite bad			
3. It's awful	4. It's fast			
48. Situation On Father's day				
Mr.Somchai : Thank y	ou for your present. You are my lovely son.			
Nick :	<u>-</u>			
1. Sure	2. Don't worry			
3. See you again	4. You're welcome			
49 Tom : I'm sorry. I have to leave now,				
Peter : See you soon.				
1. bye	2. fine, thanks			
3. good evening	4. long time no see			

Nok: I think you took the wrong pe	Nok : I think you took the wrong pencil case. That one is mine.		
Beem : Oh,			
Nok: No problem.			
1. sorry	2. never mind		
3. here you are	4. you're welcome		
51. Situation At home			
Mook : Pass me some salt, please.			
Nid :			
Mook: Thanks a lot.			
1. Not much	2. Five baht		
3. Here you are	4. It's on the shelf		
52. James : Pim, this is Kathy.			
Kathy: Glad to meet you.			
Pim :			
1. I'm fine	2. O.K., thanks		
3. Very fantastic	4. Glad to meet you, too		
53. Situation: Tammy has a headache. So sh	e goes to see the pharmacist.		
Pharmarcist: You can take a dose	of paracetamol every 4-6 hours if needed.		
And please take a rest	as much as possible.		
Tammy : Thanks for your suggestion	า.		
Pharmacist: Get	well soon.		
1. See you tomorrow	2. My pleasure		
3. Nice to meet you	4. Good luck		
54. Situation A and B are at the ticket cou	ınter.		
A: Wait for your to	ırn.		
B : Oh! Sorry, I didn't see the line.			
1. Please queue up!	2. Don't sit!		
3. Go out!	4. Stop!		

50. Situation In the classroom

55.	Ying: What's wrong Tina? Do you feel sick?				
	Tin	Tina: Yes. I feel tired because I have worked for many nights this week.			
	Ying: You should take a rest as much as possible.				
	Tin	na :			
		1. Thank you for your concern.	2. I can take care of myself.		
		3. I know how to do it.	4. It's my business.		
56.	Α	: My brother's the winner for the spo	rt day in his school.		
	В	: Wow!			
	A: ⁻	Thank you.			
		1. That sounds good!	2. He's quite popular.		
		3. Congratulations!	4. Thank you for telling me.		
57.	Situ	uation At home			
	Mother: Give me a piece of paper.				
		Son :	_		
		1. Here you are.	2. It's my pleasure.		
		3. You're welcome.	4. Thank you very much.		
58.	Situ	uation Jim has a stomachache so h	e calls his teacher.		
		Jim: Hello, Mr.Sam. I can't go to sch	nool today. I have a stomachache.		
	Mr.Sam: Really, I'm sorry to hear that. Get well soon.				
		Jim:See you tome	orrow.		
		Mr.Sam: See you.			
		1. You're welcome.	2. Here you are		
		3. Thank you.	4. It's cool.		



ตัวชี้วัดที่ 1.2 ป.6/2 ใช้คำสั่ง คำขอร้อง คำขออนุญาต และให้คำแนะนำ





การเปิด-ปิดเครื่องใช้ไฟฟ้า	ความหมาย
turn off	ปิดไฟ
turn on	เปิดไฟ
switch off	ปิดไฟ
switch on	เปิดไฟ



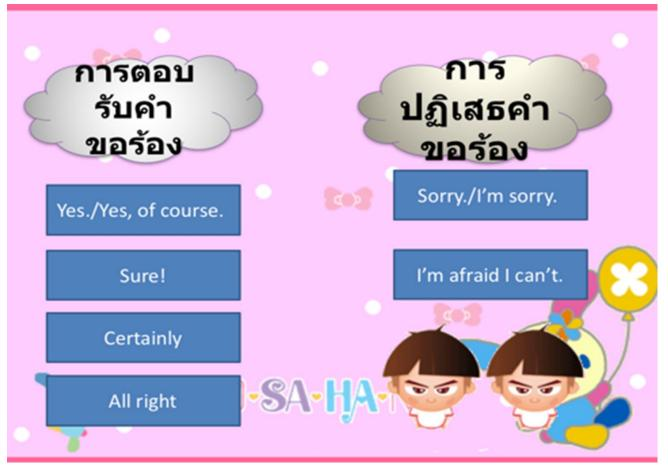
ประโยค	คำอ่าน	คำแปล
Answer the question.	อานเซอ เดอะ เควชั่น	จงตอบคำถาม
Are you ready?	อาร์ ยู เรดดี	พร้อมรียัง
Do you understand?	ดู ยู อันเดอสแตน	คุณเข้าใจไหม
Stop talking, please.	สตอป ทอคกิ่ง พลีช	กรุณาหยุดคุยกัน
Write the word, please.	ไรท์ เดอะ เวิด พลีช	เขียนคำต่อไปนี้
Any question?	เอนนี่ เควชั่น	มีคำถามอีกไหม
Raise your hand.	เรช ยัว แฮน	ยกมือขึ้น
Hand down.	แฮน ดาวน์	เอามือลง
Repeat after me.	รีพีท อาฟเตอร์ มี	พูดตามฉัน
Listen carefully.	ลีชเซิน แคฟุลลี่	ตั้งใจฟังให้ดี
Be quite, please.	บี คไวเอ็ท พลีช	กรุณาอย่าส่งเสียงดัง
Work together.	เวิค ทูเกทเถอะ	ช่วยกันทำงาน
Help your friend.	เฮ็ล ยัว เฟรน	ช่วยเพื่อนด้วย
Again, please.	อะเกน พลีส	กรุณาอีกครั้ง
Talk in your group.	ทอค อิน ยัว กรุ๊ป	ปรึกษากัน ในกลุ่ม
Work in pair, please.	เวิค อิน แพ พลีช	ให้ทำงานเป็นคู่
You can work now.	ยู แคน เวิค นาว	ลงมือทำได้
Volunteer, please.	โวลันเทีย พลีช	ขออาสาสมัคร
Check your answer.	เช็ค ยัว อานเชอะ	ตรวจคำตอบของเธอ
Pay attention.	เพ แอทเทนชั่น	ให้ความสนใจหน่อย
The time's up.	เดอะ ทาม อัพ	หมดเวลา

โด๊ท บี ชาย

Don't be shy.

ไม่ต้องอาย







ประโยคขอร้อง	การตอบรับ (ตกลง)
Will you do me a favour? ช่วยทำอะไรให้ผมหน่อยได้ไหมครับ	Of course. ได้ครับ
May I ask a favour of you?	I'd be glad to. ด้วยความยินดีครับ
Would you mind if I closed the door.	Certainly. ได้เลยครับ
	Yes, of course
	OK
	Sure
	การตอบปฏิเสธ
	Sorry. I don't know
	I'm afraid, I'm not free
	I'm afraid, I can't



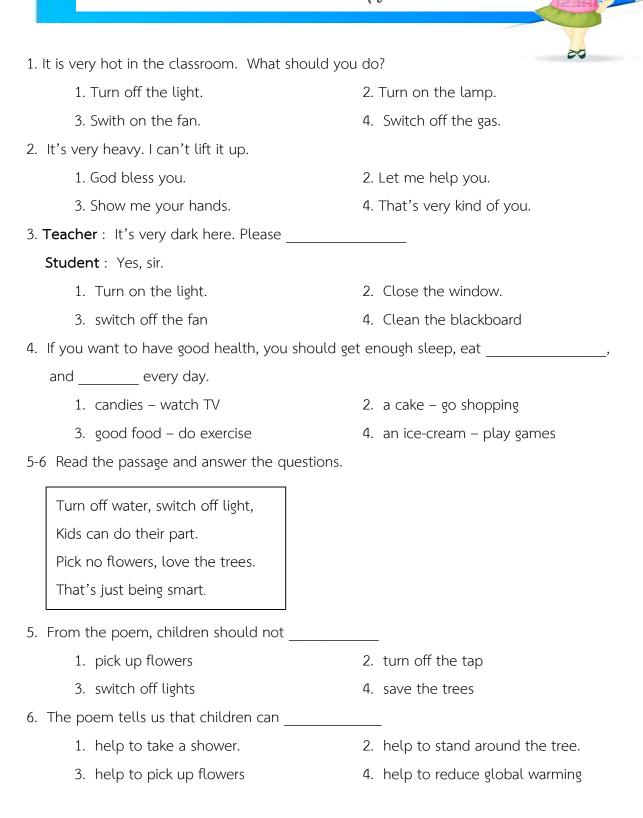


ประโยคขออนุญาต	การตอบรับ (ตกลง)
Would you mind if I opened	Not at all.
the window?	ไม่เป็นไร
คุณจะรังเกียจไหม ถ้าผมจะขออนุญาตเปิดหน้าต่างครับ	
	Certainly not.
	ไม่เป็นไรตามสบายเลย
	All right (ไม่เป็นไร)
	Go ahead (ตามสบาย)
	Yes, you can (ตามสบาย)
	Yes, please (ตามสบาย)
	การตอบปฏิเสธ
	I'm sorry but(ให้เหตุผล)
	I'm afraid I can't(ให้เหตุผล)



ตัวอย่างข้อสอบ

ตัวชี้วัด 1.2 ป.6/2 ใช้คำสั่ง คำขอร้อง คำขออนุญาต และให้คำแนะนำ



7-8 Read the passage and answer the questions.

Г				
	Fred and Jill are having lunch together.			
	Jill : Oh, this soup need salt, Fred,	(7)		
	Fred :(8)			
	Jill: Thank you.			
_				
7.	1. Does you soup taste good?	2. Do you like soup?		
	3. Will you pass the salt, please?	4. Do you want more salts?		
8.	1. Yes, I like soup.	2. Certainly. Here you are.		
	3. I like some more salt, too.	4. Yes, there is some salt here.		
9-10	Read and answer.			
	You wants to go outside while your teache	r is teaching.		
	You:(9)			
	Teacher :(10)			
9.	1. May I come in, please?	2. May I go out please?		
	3. Good morning, teacher.	4. May I help you?		
10.	1. Not at all.	2. You're welcome.		
	3. Thank you.	4. Yes, you may.		
11.	11. The teacher is asking Supon to open the window.			
	Teacher : Please open the window.			
	Would you mind if I closed the	door.		
	Supon :			
	1. Yes, of course.	2. No I don't.		
	3. Yes, go ahead.	4. Please do.		
12. I	n English class.			
	Teacher : .Give me your exercise book, plo	ease.		
	Supha: Yes,			
	1. I do.	2. here you are.		
	3. go ahead.	4. not now		

13.	In the classroom.	
	Teacher: . It is raining. Can you close the	e window, please?
	Sue :	
	1. No, thank you.	2. Yes, of course.
	3. Yes, not now.	4. No, never.
14.	Mike has a stomachache, what should he do?	?
	1. He should have some ice cream.	2. She should go to see a doctor.
	3. She should see a dentist.	4. She should go swimming.
15.	Winai: What's the matter? You look upset.	
	Sunthon : The bus broke down so I arrived I	ate this morning.
	Winai : Why didn't you	<u></u> ·
	Sunthon: It would take much too long.	
	1. break the glass?	2. fix the broken seat?
	3. check with the bus driver	4. walk to school instead
16.	A: I have a toothache.	
	B:	
	1. You should have some ice-cream	2. You should go to see her teacher.
	3. You should see a dentist.	4. You should go shopping.
17.	The floor is wet. The little boy is playing the	re. What should you say to him.
	1. Be quiet.	2. Be quick.
	3. Be patient.	4. Be careful.
18.	Son: Mom, I'm very hungry. Can I have son	ne, please?
	Mom : Yes, here you are.	
	1. tea	2. water
	3. noodles	4. orange juice
19.	Susan sits in the sixth row in the classroom,	but she cannot see numbers on the board
	clearly. She should	
	1. move to the last row	2. move to the front row
	3. borrow her friend's notebook	4. borrow her friend's eyeglasses

20-21 Read the instructions.

-Do not cut trees.

- Keep the river clean.

		- Do not burn garbage.				
		- Turn off the light when you	don't	use it		
20.		hat are all of the instructions a	about?			
	Student :					
	1: Recycli	ing trash	2.	Using less	paper	
	3. Cleanir	ng the canals	4.	Saving the	environment	
21.	Teacher : If v	we do not follow these instruct	tions, v	what will we	e get?	
	Student : _					
	1. Fresh a	air	2.	Green wor	·ld	
	3. Less po	ollution	4.	More glob	al warming	
22.	Read the inst	tructions.				
		First, put the pan on the stov	/e			
		Next, pour some cooking oil i		e nan		
		Finally, put the fish in the ho		c pari.		
		Timaky, par the name no				
	The instru	ictions tell you how to	fish.			
	1. fry		2.	boil		
	3. grill		4.	steam		
23.	Lee : I failed	the math test.				
	Jack : I'm s	orry to hear that. You should		·		
	1. study ł	narder	2.	do exercis	е	
	3. eat a lo	ot	4.	sleep eno	ugh	
24.	Bob : I'm ver	ry thirsty.				
	Tom: Yes, s	ure!				
	1. Would	I get you some soup?	2.	Would you	u like some snacks	?
	3. Can I h	nave some water, please?	4.	Can you gi	ive me some fried	rice?
		·				

25. In English class. You do not hear the teacher,	so you say to her, ""	
 Can I read it again? Shall I say it, please? 		
3. Could you repeat that?	4. May you listen to it again?	
26. In English class. You need to go to the toilet,	so you say to your teacher,	
"Excuse me, ""		
1. May I go to the toilet?	2. Can you go to the toilet?	
3. How will I get to the toilet?	4. Where do you get to the toilet?	
27. If you ride a bike, wear your helmet.		
If you go skating, wear your pads.		
If you go sailing, wear your life jacket		
These are for rules		
1. traffic	2. safety	
3. clothing	4. Travelling	
<u> </u>		
28. Grow more trees → Increase fresh	air	
It saves our life		
From the notice, we should		
1. plant trees	 2. Cut down trees	
3. turn on air-conditioner	4. turn off air-conditioner	
29. When you don't understand the lesson and yo		
you should	,	
1. read out loud	2. repeat after her	
3. raise your hand	4. write on a book	
30. Son : Please Mom,		
Mom : No, dear. You can't. It's time for bed.		
1. may you get up late?	2. can you read a story?	
3. may I try to sleep early?	4. can I use the smartphone?	

31 Look at the picture. What do you say to him?



- 1. Can I take a photo?
- 3. Do you want to take a photo?

- 1. "I want to pull your tooth out."
- 2. "You should go to see the dentist."
- 3. "Why didn't you clean your teeth?
- 4. "Can I buy you some toothpaste?"
- 31. You want someone to take a photo for you. What would you say to him?
 - 2. May I take a photo of you?
 - 4. Could you take a photo of me?
- 32. To get more protein, what kind of food should you take?



1.





3.



33. Brad: I failed my math test. What should I do?

Doug:

Brad : Yeah, you're right.

- 1. You can hurry.
- 34. Alice: I have a problem with my teeth.
- 2. You can go to a gym.

Betty:

Alice: Yes, I think so.

- 1. You should go to see the dentist. 2. You should eat more sweet.
- 3. You should buy new cloth.
- 35. Situation At the restaurant.

- 4. You need to see your friends

Waiter :	?		
Customer : Yes, pleas	se.		
1.May I come in		2. N	May I help you
3. Can you help me		4. V	Vould you help me
36. Situation In the kitchen.			
Mother :	?		
Suda : Here you are.			
1. Could you pass me	e a knife	2. <i>A</i>	are you holding a knife
3. Would you like a k	nife	4. V	Vill you use a knife
37. Situation Marry and her s	ister are playing with a	doll.	
Marry : This is my do	ll. It's very beautiful ar	nd lov	ely.
Her sister : I want it! I	I want it!		
Mommy: Give it to I	her. Don't worry		
1. It belongs to her.		2. I	won't tell your father.
3. She is your lovely s	sister.	4.	will buy a new one for you.
38. Situation On "A Big Clean	ning Day" at school afte	er the	flood.
Ladda :	?		
Her friend : Well, we	should clean our class	sroom	٦.
Ladda : Ok, Let's do	it now.		
1. Who will clean first		2. V	Vhat should we do first
3. Where should we g	go first	4. V	Vhere are our class members
39. If you are in Thailand, ho	ow will you go to New	York?	
1.		2.	GOO
3.		4.	

40. Sit	cuation At the restaurant.	
	Waiter : ?	
	Customer : Yes, please.	
	1. May I come in	2. May I help you
	3. Can you help me	4. Would you help me
41. A	: What do people do on Christmas day?	
B :	:	
	1. They play trick or treat at night.	2. They hang socks on the wall.
	3. They give roses to the others.	4. They write sweet poems.
42. Sit	tuation: In the kitchen.	
	Mother :?	
	Suda: Here you are.	
	1. Could you pass me a knife	2. Are you holding a knife
	3. Would you like a knife	4. Will you use a knife
43. Sit	tuation At the office.	
	A: Is that 02 - 249 - 2364?	
	B : No. This is 02 – 239 – 2364.	
	A :	
	1.Can I speak with your manager?	
	2.May I leave a message to John?	
	3.I'm happy that I call wrong number.	
	4. I'm sorry. I've got the wrong number.	
44. W	/hen the teacher says "Be quiet" What sho	uld you do?
	1.Stand up quickly.	2. Look at the blackboard.
	3.Stop talking with a friend.	4. Talk with a friend slowly.
45. A	: What's your name ?	
B :	: Marry Tatcher.	
A :		
B :	T-A-T-C-H-E-R	
	1. Can I repeat that please?	2. How do you spell your first name?
	3. Why not say your last name again?	4. How do you spell your last name?

46. When you finish studying in the comput	hen you finish studying in the computer room, what should you do the first?			
1. Turn off the lights.				
2. Turn on the lights.				
3. Open the windows and the doors.				
4. Switch on the lights and the election	ric fans.			
47. Your friend says "I'm sorry!" after he ste	ps on your foot, what should you say with			
him?				
1. You're bad.	2. That's all right.			
3. It's your wrong.	4. You're welcome.			
48. Situation You're on the bus, looking for a	a seat.			
A :?				
B : Yes, you may.				
1. Could you help me	2. Can I smoke here			
3. Could you move	4. May I sit here			
49. Alice : Excuse me, can you tell me the v	vay to the bus terminal?			
David :				
Alice : Thank you for your help.				
1. See you later.	2. Here you are.			
3. Waste of my time.	4. Go straight and turn right.			
50. Alice : I have a problem with my leg.				
Betty :				
Alice : Yes, I think so.				
1. You should go to see the doctor.	2. You should run to the hospital.			
3. You should do exercise.	4. You need to see your friends.			
Sally's friend: Why didn't Sally go to the party? Sally's mother: She had a fever last night, so she didn't go to the party. Sally's friend: She should				
What should Sally's friend say?				
1. stop studying.	2. see the doctor.			
3. help her mother.	4. take a bath every day.			
52. Teacher : It's rainy and windy outside. A				

Ar	nna : Of course.		
	1. open the door	2. turn off the light	
	3. switch on the fan	4. close the window	
53. Su	utee : I have got a headache.		
Ma	am : Oh! That's too bad. Have you had any n	nedicine?	
Su	utee : Yes, I have.		
Ma	am :		
	1. Sorry to hear that.	2. Drink more milk.	
	3. Get back soon.	4. Get well soon.	
54. Sit	tuation In the classroom, you want to go outs	ide. What should you say	
to	o your teacher?		
	1. May I go out, please?		
	2. May I come in, please?		
	3. May I borrow your pen, please?		
	4. May I use your cellphone, please?		
55. In	n English class		
	Teacher: Everybody, I would like you to work in pairs.		
	Students : O.K.		
	What should students do?		
	1. They should work individually.	2. They should find their partners.	
	3. They should study by themselves.	4. They should make groups of five.	
56. Br	ad: I failed my math test. What should I do?		
Do	oug:		
Bra	ad : Yeah, you're right.		
	1. You can hurry.	2. You can go to a gym.	
	3. You should play more .	4. You should study harder.	
57. In	a library		
Po	olly: Would you mind opening the door for me?		
N	lancy :		
F	Polly : Thank you.		
	1. See you.	2. Go away.	
	3. Wonderful.	4. Of course not.	

แบบทดสอบหลังเรียน (Post test)

ตัวชี้วัด 1.2 ป.6/1 พูด/เขียนโต้ตอบในการสื่อสารระหว่างบุคคลตัวชี้วัด 1.2 ป.6/2 ใช้คำสั่ง คำขอร้อง คำขออนุญาต และให้คำแนะนำ



should you

1. Jenny : Excuse me. I want to move this shelf.	
Oven : Sure, no problem.	
1. Can I help you?	2. Can you give me more?
3. Could you do me a favor?	4. Where did you buy this shelf?
2. You need to go to the toilet what should you	say to your teacher?
1. May I come in, please?	2. May I go to toilet, please?
3. Can I have a toilet, please?	4. Can I sit here, please?
3. Maya is an exchange student. Your teacher intro	oduces her to the class. What show
say to Maya?	
_ 6	1. Never mind.
E DA	2. You are new.
	3. Nice to meet you.
TO THE	4. You're welcome.
4. Rose : You look very happy.	
Ben : I am. I got an A in English.	
Rose :	
1. Cheers!	2. That's okay!
3. Thank you!	4. Congratulations!
5. Situation: Tammy has a headache. So she g	oes to see the pharmacist.
Pharmarcist: You can take a dose of par	acetamol every 4-6 hours
if needed. And please tak	e a rest as much as possible.
Tammy : Thanks for your suggestion.	
Pharmacist: Get well	soon.
1. See you tomorrow	2. My pleasure
3. Nice to meet you	4. Good luck
6. Somsak is introducing Champei, a Cambodian fi	riend to Naree.

Somsok : Naree,	_, Champei
Ben : Hi, Naree. It's nice to me	et you, too.
1. this is my friend	2. here is my friend
3. do you know her	4. May I introduce myself
7. The teacher said "Please pay attent	tion", you should not
1. speak louder.	2. be quiet.
3. stop talking.	4. Listen carefully
8. Pim: I have a problem with my tee	eth.
Pam :	
Alice: Yes, I think so.	
1. You should pull it out.	2. You should call the police.
3. You should see the dentist.	4. You should tell your friends.
9. Your friend hurried to see you, but	unluckily, he fell and hurt his knee. What should you
say to your friend?	
1. How are you?	2. Are you okay?
3. What are you doing?	4. Do you want to see me?
10. In the classroom.	
Teacher: It is raining and the win	d is blowing hard. Can you close the window, please?
Sue :	<u> </u>
1. No, thank you.	2. No, never.
3. Sorry I'm busy.	4. Certainly.